

TRINITY VOYAGERS GRACE ACTIVITY GUIDE SUNDAY, APRIL 12, 2020

INTRODUCTION

We start off the month in **Matthew 26:36-56.** Jesus had been with His disciples at a special Passover meal where He demonstrated service and humility as He washed their feet. Afterwards, Jesus lead them the garden to watch and pray. Jesus gave us an important lesson in humility as He prays to His Father, "Not my will, but Your will." Jesus was soon arrested and put on trial to humbly face the darkest moments of His life.

| PAGE | RESOURCE | NOTES |
|------|--------------------------------------|--------------------------------------|
| 2 | Activity Page & Discussion Questions | Family Play & Conversations Starters |
| 3 | God Time | Weekly Activities for Kids |
| 5 | The Parent Cue | Inspiration for Parents |
| 7 | Salvation | Parent Conversation Guide *see note |
| 8 | Easter Egg Prayer | Prayer Challenge |

BIBLE STORY

Easter — John 18:12 - 20:23 (John 16, Matthew 26 supporting)

MEMORY VERSE

DOTTOM LINE

"Don't do anything only to get ahead. Don't do it because you are proud. Instead, be humble. Value others more than yourself." — Philippians 2:3 NIRV

DACIC TRUTLE

LIFE APP

Humility — putting others first by giving up what you think you deserve.

| BOLLOW LINE | BASIC IRUIH |
|--------------------|---|
| Jesus put us first | I should treat others the way I wanted to |
| | be treated. |



PARENT CUE • PRETEEN • Week of April 12th

Use this guide to help your family learn how God can help us live with humility.

First, watch this video

bit.ly/PreteenUpsideDownWeek2

Then follow up with the activity below!

MEMORY VERSE

"Don't do anything only to get ahead.
Don't do it because you are proud.
Instead, be humble.
Value others more than yourself."
Philippians 2:3 (NIrV)

LIFE APP

HUMILITY:

putting others first by giving up what you think you deserve

BIBLE STORY

Easter John 18:12-20:23 (John 16, Matthew 26, supporting)

KEY QUESTION

What does Easter mean to you?



ACTIVITY: EASTER EGG ROUNDUP

WHAT YOU NEED:

5-10 plastic Easter eggs per person (If you don't have these already at home, work together as a family to draw the amount of eggs you need and cut them into cards, similar to how a matching game is set up.)

WHAT YOU DO:

Give each person 10 eggs and ask them to separate the halves. Everyone should keep the bottom half of each egg while putting the top halves in a big pile all together. Have someone call out "GO!" and then everyone races to be the first to find their matching egg halves and get all their eggs put back together. If you have preschoolers, they can play too! Consider pairing them up with an older sibling or a grownup to make the competition fair.

For an added twist, divide your family into two teams. Keep time on your phone as one team works as fast as they can to put all the eggs together. When they finish, it's the other team's turn to try to beat their time.

After that, if you haven't already had an egg hunt today, do one now! Keep the teams the same as before and let one team hide the eggs. The other team tries to find all the eggs—while being timed, of course! Then the teams switch roles.

TALK ABOUT THE BIBLE STORY:

- Even though the way we're celebrating Easter looks different this year, what does Easter mean to you?
- How did Jesus put us first?
- Is there anything you learned today that you didn't already know? Is there something that stuck out to you that you'd like to learn more about?

If your kid is asking questions about salvation and starting a relationship with Jesus, that conversation can be exciting and intimidating at the same time! Check out the Salvation Conversation Guide for help as you navigate this milestone! bit.ly/SalvationConversationGuide

PRAYER

Use this prayer as a guide, either after your discussion or right before bed tonight:

"God, we can't even begin to thank You for Easter and how You put us first. Thank You that You loved us so much that You gave up Your only Son so that we can have a relationship with You. Please guide us as we learn more about You and how Jesus put us first. Be with us as we work on putting others first and become more like Jesus. Thank You for this day we get to spend celebrating that Jesus is alive. In His name we pray, amen."



DAY 5

What does Easter mean to you? For some people it means chocolate or egg hunts. But Easter is much more than those things!

Ask a parent if you can have an egg from the fridge. Hold it in your hand and try to eat it. Just kidding! You can't eat it until you do something really important—you have to crack the shell to get to the egg (and then you have to cook it, of course). But to get to the good stuff, you have to break the egg and pour it out.

Because Jesus died and rose again, we can have a relationship with God that lasts forever! But we can't miss the fact that the very act that gave us eternal life meant that Jesus had to give up His role as king and humble Himself to die on the cross. Humility requires sacrifice—like pouring yourself out for someone else. But when you are willing to be broken and to pour yourself out, you'll be living like Jesus did!



DAYI

Go to Studio252.tv and watch this week's episode of The So & So Show. (Click on Fun2Watch! then The So & So Show.)

Even if you already saw it at church, feel free to check it out again!

PRETEEN

DAY 2

Read John 18:37; 19:28-30; 20:1-9, 18-23

After you've read the verses listed above, unscramble the words below.

- 1. Jesus was born to be a witness to the RUTHT
- 2. Jesus' last words were, "It is SIFNIDHE."
- 3. Mary saw the OENST had been ERLLDO away.
- 4. The disciples didn't understand that Jesus had to RSEI from the ADDE.
- 5. Jesus said that God had ETNS Him to VFGEOIR sins.

When Jesus said, "It is finished," He meant that His job was done. He came to earth to die on the cross so we could be forgiven of our sins and have a relationship with God forever. He gave up His life so we could have eternal life!

DAY 3

God promised a Savior, and He made good on that promise, even though it meant giving up His only Son. And then His Son gave up His own life. Talk about putting others first!

You likely have some others in your life who have also given up something and put you first. Take a minute to pray a prayer of gratitude for some of the amazing examples of humility you have in your life.

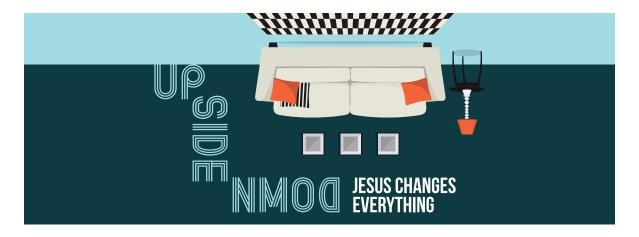
"Dear God, thank You for giving up Your only Son so that we could have a Savior. Jesus didn't have to die, but because He loved us so much that He gave up everything He had for us. I am thankful. I am also thankful for _______. It made me feel ______. Help me to follow after the example You and Jesus and ______ have set for me and put others first by giving up what I think I deserve. In Jesus' Name, I pray, amen."

DAY 4

If it's possible, find the person who you prayed a prayer of gratitude for yesterday. **Give them a call or email, and share with them what their act of humility meant to you.** Ask them if it was hard for them to give something up for you, and how they managed to do it anyway.

If you aren't able to reach that person—or after you have—pay the act of humility forward and share something you received this Easter with someone else. Maybe it's a chocolate egg or some Easter stickers or something cool from your Easter basket that you could share with someone else. Be sure and tell them why you're doing it—that you have had lots of people, including Jesus, put you first, and you're doing the same!

PRETEEN



WEEK TWO

CRUCIFIED AND RISEN • JOHN 18:12-20:23



ASK THIS:

WHAT DOES EASTER MEAN TO YOU?



REMEMBER THIS:

"Don't do anything only to get ahead. Don't do it because you are proud. Instead, be humble. Value others more than yourselves." PHILIPPIANS 2:3, NIrV



DO THIS:



Q & A for kids: Who is a person who makes you feel important? How do they do that?

Q & A for parents: Do you find it easier or harder to be humble as an adult than it was as a kid?

HUMILITY:

PUTTING OTHERS FIRST BY GIVING UP WHAT YOU THINK YOU DESERVE

HUMILIATION AND HUMILITY

By Carey Nieuwhof

We've all been humiliated—kids are no exception. I remember being in seventh grade when a classmate whispered across the aisle and called me an embarrassing name. I really didn't know how to respond. All I knew was that I was ashamed. And even though we hung out and were friends, my "dignity" couldn't stand a non-response.

So, I did what any insecure seventh grade boy would do in the middle of class. I got up, pushed my chair back, walked over to him and started punching. The next thing I knew, we were in the principal's office.

I can play that moment back in my mind like it happened yesterday. Underneath it all was a deep sense of insecurity. Was I accepted? Did people like me? Well, apparently not—not the way I hoped. And yet, I thought a moment of humiliation like that could somehow be overcome by more humiliation. Isn't that the way it works? If you've been humiliated by someone, humiliate them back.

So, what do you do when your child gets cut from the team, isn't recognized for her incredible performance, or gets laughed at during recess? I know that as a parent, I might want to do everything in my power to right that wrong. But I don't. Here's why. Humiliation can be a key to learning humility. As painful as humiliation is, pain is a great teacher. I can learn much about humility from humiliation.

Here's something that has helped me:

No one can knock you off a pedestal you're not standing on.

If you were never on the pedestal in the first place, the loss isn't humiliating. If you were, it can be a great reminder to get off.

In fact, what a wonderful opportunity to reflect on humility with your child or teen. Some of our greatest heroes were among the most humble and humiliated people of their day.

Ironically, dignity comes from humility. Mother Theresa found herself with people of no social standing and no pedestal. Her greatness came from her humility and her desire to work in very humiliating circumstances.

Humiliation has taught me much about humility. If I cultivate a humble spirit, it is hard to be humiliated. And if I have been humiliated, it is a sign that I need to work on greater humility.

For more blog posts and parenting resources, visit:

ParentCue.org



SALVATION

PARENT CONVERSATION GUIDE ... for kids

This is an exciting time in a kid's life. They're starting to ask questions about their faith. They're wondering about God and His love for them. They may be asking a lot of questions about Jesus—questions that you may struggle with yourself, or questions that may not have a simple answer. But that's okay. This is a starting point for your kid to begin a life-long conversation about faith. That's why we want you to "Start Here" with John 3:16. It lays the foundation for God's love for us that sent Jesus to be our Savior.

"For God so LOVED the world that he GAVE his one and only Son. Anyone who BELIEVES in him will not die but will have eternal life" (John 3:16 NIrV).

WHAT TO SAY

1. GOD LOVED

- God loved you before you were even born. He created you in His image. And He loves you right now.
- But there is something that separates us from Him, something that keeps us from being with Him forever. It's called sin. It's the stuff we do wrong. Sin keeps us from living out the story that God wants for us.
- And on our own, we can't do anything about this. We need God to step in and help. But because God loved us, He made a way for all of us to live with Him forever.

ASK ...

What is sin? Have you ever sinned? When? What is the problem with sin?

2. GOD GAVE

- God gave the most important, valuable, and perfect thing He had for you. He knew that our sin would keep us from living with Him forever.
- We're apart from God and would stay that way, but because God loved us, He gave His son to fix that relationship. Jesus came to make a way for you to be in God's story.
- And Jesus gave up His life on the cross to pay for our sin. Three days later, Jesus rose from the dead! His resurrection defeated death and makes a relationship with God possible again.

ASK ...

What did God give us? Why did God give this gift? What did Jesus do for us?

3. WHOEVER BELIEVES IN JESUS

- When you receive a gift what do you do? You open it. God said you could open His gift by believing.
- Believing simply means to trust.
 It's a lot like sitting in a chair. When
 you sit in a chair, you put all your
 weight in it. You trust that it will
 hold you up. That's what it's like to
 believe in or to trust in this gift.
- To open the gift that God gave you, you trust Jesus with your whole life and rest in the fact that He died and rose again for you.

ASK ...

How can you take part in God's Big Story? What does it mean to trust in something? How do you know God loves you?

WHAT NOT TO SAY

1. "INVITE JESUS IN YOUR HEART ..."

For kids, the phrase "inviting Jesus into my heart" can be confusing. They're such concrete thinkers that it can worry them to think that someone is living inside their actual heart.

2. "YOU HAVE TO PRAY LIKE THIS ..."

Kids are going to express their faith with how they understand it at their age. Don't get hung up on the "right words" but rather the heart with which they pray.

3. MADE UP ANSWERS

Don't make up answers to questions you don't know yourself. "I don't know" is a legitimate answer to questions your kid has about faith. There's so much that we don't understand about how God works and how the Holy Spirit enters our life. And that's okay.



EGG PRAYER

Prepare your eggs in a carton or basket in advance (see page below) Encourage you kiddos to each take a plastic egg in any color from the basket or carton. Explain that each color of egg represents a different type of prayer. Tell them to open the egg and take out the card inside. Encourage kids to pray out loud, if they're willing. For those who prefer to pray silently, have them indicate they are finished by placing their egg on the floor in front of them.

When finished, invite kids to trade or choose another egg in a different color and repeat as time allows before closing the group in prayer yourself. If you've chosen to add candy or prizes to the eggs, let kids take the eggs home.


"Dear God, we are so grateful that Jesus put us first. We celebrate Easter because we know that Jesus is alive. Thank you for the gift of a Savior who died in our place so that we could live forever with You in heaven. Amen."

* SALVATION GUIDE NOTE


This salvation guide is simply a tool. If your child is asking questions that make you feeling like they are ready to make a commitment of faith, this is can be a helpful guide. Remember that all kids will come to understand their own need for a Savior differently. There is no perfect age. It's all about understanding that we are separated from God because of our Sin and we need Jesus to connect us again. This is a step into a life long relationship with him, not a finish line we are waiting for them to cross.

QUESTIONS?


<u>Contact us</u> with any questions you have about this activity guide. Please note, we can best support you during the week (Monday thru Friday). No question is too big or too small. We're here to help! With love, Elisa Booker and Danielle Swink




Thank God for Jesus.



Ask God to help you put others first.



Pray for someone else.



Ask God to teach you more about Him.